
THEESTATES RESIDENCES NEW ZAYED





DEVELOPMENT OVERVIEW

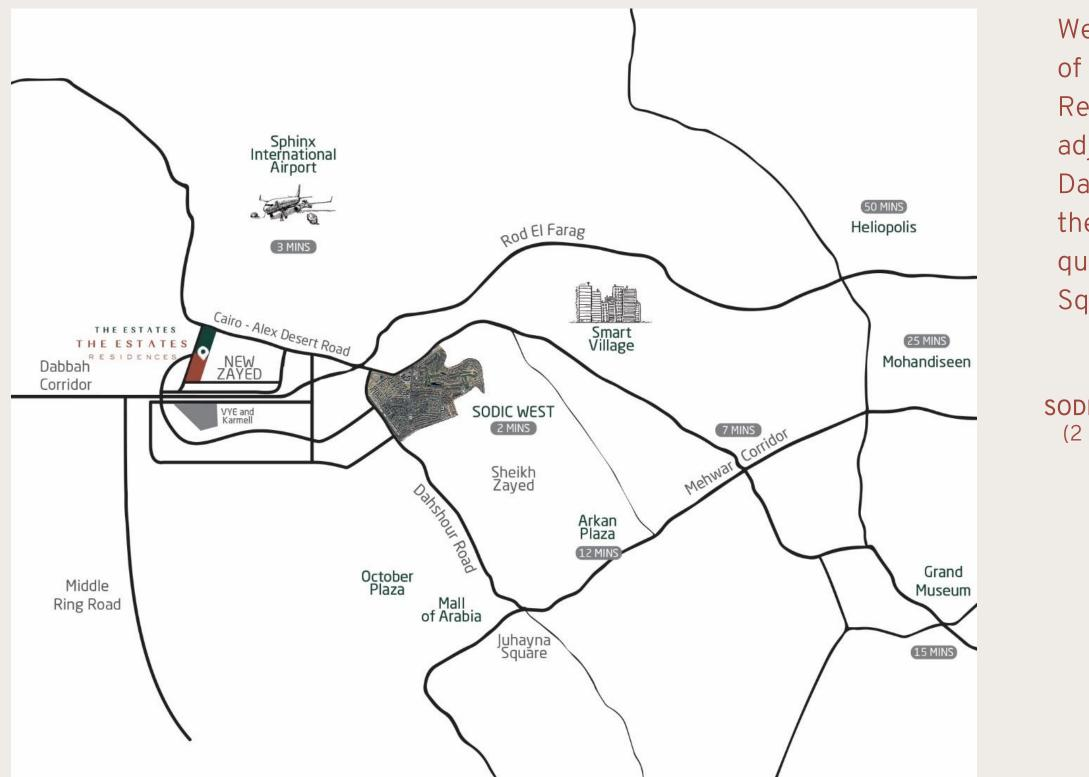


DEVELOPMENT OVERVIEW

The Estates Residences is a 124 acres destination ideally located in the heart of New Zayed in West Cairo, a location that is becoming increasingly appealing to high end communities. The signature development is designed to host endless greenways, lakes and outdoor recreational activities.

THE LOCATION

WELCOME TO NEW ZAYED, WELCOME TO THE ESTATES RESIDENCES...



SODIC W (2 mins

Welcome to New Zayed, the modern-day prime location of west Cairo. In the heart of New Zayed, The Estates Residences is found neighboring The Estates, directly adjacent to the Cairo-Alex highway and parallel to the Dabaa Road, effortlessly reachable to all the services of the surrounding Sheikh Zayed. The community is a quick 6.5 km from SODIC West, 14 km from Juhayna Square, only 3.5 km to the Sphinx International Airport.

Vest s)	Sphinx Air (3 mins	· •	Corridor nins)	Arkan Plaza (12 mins)
	Museum mins)	Mohan (25 r	Heliopolis (50 mins)	

A MODERN MASTERPIECE

Designed by Dewan, an **international masterplanner**, the vision behind The Estates Residences was a project gone green, created by the same master planners behind The Estates. With a **17.5% footprint**, the project is filled with nature, creating a surreal outdoors experience for all age groups. **No crossroads disrupt the interconnectivity** of the entire low density, highend, gated community.



DISCLAIMER:

Diagrams are not to scale and are for illustrative purpose

All rendering and other visual materials, designs, facades are for illustrative purposes only and are subject

SODIC reserves the right to use different finishing elements and sanitary fixtures models from those which are shown in renders and specification sheets

Final models used in our finishing are similar and subject to market and availability at the time of

This brochure contains material, which is owned by or licensed to SODIC. This material includes, but not limited to, the design, layout, look, appearance and graphics.

THE MASTERPLAN




NATURE AT IT'S FINEST

offers pedestrian friendly community, healthy lifestyle.

- Wander in the lavish green pathways on foot or by bike, enjoying a healthy and safe trip in endless scenic parks. The meandering green spine gracefully connecting all neighborhoods
- connectivity, vibrant living environment, and

THE LAKES

Journey toward whatever appeals to you in the moment at the parks of The Estates Residences, Take a break by the breathtaking serene water bodies surrounding the vast landscape havens, offering relaxation and great essence of nature, giving **prime views** for units, great **essence of nature**, and **relaxation**.



THE MASTERPLAN

DISCLAIMER


Diagrams are not to scale and are for illustrative purposes. SODIC reserves the right to make minor alterations.

 All rendering and other visual materials, designs, facades are for illustrative purposes only and are subje to change.
 SODIC reserves the right to use different finishing elements and sanitary fixtures models from those

 Final models used in our finishing are similar and subject to market and availability at the time of operations.
 This brochure contains material, which is owned by or licensed to SODIC. This material includes, but n limited to, the design, layout, look, appearance and graphics.



MADE ESPECIALLY FOR THE SPORTS LOVERS



SPORTS FACILITIES

- Tennis courts
- Padel tennis courts
- 5aside football pitch
- Family & kids pool
- Leisure pool
- Lap pool
- Multipurpose court
- Outdoor gym
- Jogging track



AMENITIES

- Multipurpose room for intimate social gatherings.
- TV lounge
- Outdoor kids area
- F&B Trucks





SPORTS FACILITIES

CONVENIENCE STORES

A VILLAGE EXPERIENCE

ESSENTIALS CLOSE TO HOME



It won't take long for you to find all you're looking for, nearby your house located at The Estates convenience hub. Offering:

- Supermarket
- High-end laundromat
- Medical clinic
- Veterinary clinic
- Various F&B outlets
- Spacious outdoor retail experiences



THE RESIDENCES FEATURES

The Estates Residences is meticulously designed for the effortless luxury seekers and detail-oriented communities, where every moment spent is exceptional.

Main building features are:

- Building height: **G+2** plus penthouse
- Double height entrances
- Elegant cladded facades
- Buildings A&B: 4 units per core
- Buildings C1 & C2: 2-3 units per core (single loaded)
- Surface parking
- Elevator reachable to penthouses







APARTMENT FEATURES

- **Double glazing** for better sound, heat and wind insulation. • Fully finished using imported high end
- materials and 2 schemes options. • All ACs are concealed except in kitchens and nanny's room; provisions only.

DISCLAIMER:

- Diagrams are not to scale and are for illustrative pur reserves the right to make minor alterati
- nd other visual materials, designs, facades are for illustrative
- tich are shown in renders and specification sheets
- used in our finishing are similar and subject to market and availa
- ontains material, which is owned by or licensed to SODIC. This material includes, but not limited to, the design, layout, look, appearance and graphics.

Main apartment features are:

• All units on the second floor have roof annexes with accessibility from outside the unit.




DISCLAIMER:



THE DUPLEXES

The fully-finished Duplexes offer wider windows to draw in more natural light into your home, and to enhance your viewing pleasure at the landscaped lawns outside. The tailored-to-your-specifications large residential spaces come with double heighted ceilings, **4 bedrooms, family living** and the duplexes have **their own private entrance.** Only available in 1 building type.

THE ESTATES RESIDENCES





INTERIOR RENDERS

ISCLAIMER:

Diagrams are not to scale and are for illustrative purposes.
 SODIC reserves the right to make minor alterations.
 All rendering and other visual materials, designs, facades are

 All rendering and other visual materials, designs, facades are for illustrative purposes only and are subj to change.
 CODIO

which are shown in renders and specification sheets. • Final models used in our finishing are similar and subject to market and availability at the time

This brochure contains material, which is owned by or licensed to SODIC. This material includes, but not
 limited to, the design, layout, look, appearance and graphics.

earance and graphics.





INTERIOR RENDERS



DISCLAIMER:

- Diagrams are not to scale and are for illustrative purposes.
 SODIC reserves the right to make minor alterations.
 All rendering and other visual materials, designs, facades are for illustrative purposes only and are subject
- SODIC reserves the right to use different finishing elements and sanitary fixtures models from those which are shown in renders and specification sheets.
 Final models used in our finishing are similar and subject to market and availability at the time of
- This brochure contains material, which is owned by or licensed to SODIC. This material includes, but not limited to, the design, layout, look, appearance and graphics.
 Reproduction is prohibited.

INTERIOR PALETTES

PALETTE 1

WA	WALLS		FLOORS	
	Item: Acrylic Paint Area of Use: Foyer; Corridors; Guest Toilet; Kitchen; Reception/Dining Family Living Room		Item: Imported Marble Area of Use: Foyer Corridors	
	All Bedrooms I tem: Imported Marble Area of Use: Guest Toilet		Item: Imported Marble Area of Use: Guest Toilet	
	Item: Imported Marble Area of Use: Master Bathroom		Item: Imported Marble Area of Use: Master Bathroom	
	Item: Imported Porcelain Area of Use: Guest Bathroom Secondary Bathroom		Item: Imported Porcelain Area of Use: Secondary Bathroom Guest Bathroom	
	Item:		Item:	

Area of Use:



Ttem: Engineered Wood Area of Use: Stairs (In Duplex Units)

FLOORS



Item: Engineered Wood Area of Use: Reception



Item: Cement Tiles Area of Use: Kitchen



FLOORS

tem: Local Ston Area of Use:

Item: Local Ceramic Area of Use: Nanny Bedroon Nanny Bathroon



Item: Local Ceramic Area of Use: Roof Terrace

INTERIOR PALETTES

PALETTE 2





Item: Imported Marble Area of Use: Master Bathrom



Item: Imported Porcelain Area of Use: Secondary Bathroom Guest Bathroom

FLOORS



Item: Engineered Wood Area of Use: Reception/Dining



Item: Imported Porcelain Area of Use: Kitchen



FLOORS

Item: Local St Area of Use:

Item:

Area of Use:

Area of Use:

Master Bedroom

Secondary Bedrooms

Family Living Room

Item: Local Cerami Area of Use: Nanny Bedroom Nanny Bathroor

WALLS



Item: Imported Porcelain Area of Use: Secondary Bathroom Guest Bathroom



Item: Engineered Wood Area of Use: Stairs (In Duplex Units)

em: Local Cer rea of Use:

Area of Use: Nanny Bathroom